



-Indíantraíl

A leader in the Northern Indiana Furniture industry. The door to Indian Trail Furniture was opened in 1994 by William and Phyllis Ann Troyer. Since then, we have only worked with the finest wood to design quality hardwood beds handcrafted to last for years to come. These are beds that will become family heirlooms for future generations.

We at Indian Trail Furniture build beds out of hardwood which is an open grained wood. Solid wood beds will expand and contract with humidity and temperature changes even after high quality finishes have been applied. Controlling humidity will minimize the minor cracking and movement. This is a natural part of the wood character. Humidity should be kept in the 35-40% range to minimize these effects. If out of these ranges, solid wood will expand and contract causing cracks, gaps and panel movement that add to its character and beauty. With proper care solid beds will provide a lifetime of enjoyment.

In every bed built by Indian Trail Furniture there is quality workmanship that assures many years of endurance. This workmanship can be found in the attention to details that make each bed unique and beautiful.

A high quality steel bracket...

In 2016 we conducted a survey on bed rail fasteners. The results showed us we need to go with brackets. The most common comment we received was, "we need it customer friendly. This way the customer can set up by themselves and no questions need to be asked." We looked for a good solid strong bracket. The bracket is made of steel, providing the strongest construction, and has a ledge on the bottom for the rail to rest on, so all the weight is on the bracket. The bracket is then fastened to the head & foot boards by 2 hardened steel lags. We use dovetail slat construction with 4 slats per bed. King size beds have 4 support legs, and queen size beds have 2 support legs. Full/twin beds do not require support legs. This adds a solid feature to each bed. There is nothing else like quality construction.

#### Notice of Product Changes

#### **New for 2018**

055 Tawakon, 056 Hamilton, 069 DuMont, 085 Iron Wood, 092 VanDella, 073, Shaker Bunkbed

#### **Change Made**

All low footboards: We lowered the panel part closer to the floor.

All bunkbed gaurdrails: Will have only 2 rails instead of 3 rails.

<u>064 American Panel, 065 American Missions, 072 Shaker, 074</u> <u>4-Panel, 077 Flush Mission, 079 Heidi, 099 Bow Panel, 099TP Bow</u> <u>Panel:</u> We made changes on the footboards – see model number page.

**<u>015 Platform:</u>** Center bonus storage with door will no longer be available.





The Following Beds are Discontinued and Will No Longer Be Available

020 SBS Classic Sleigh Bed Seat 028 Traditional Sleigh D070 Deluxe Stick Mission

087 Vegas

095 Double Bow

015LT Platform with Lift Top



#### 

9.....014 Storage Footboard

10......015 Platform Bed

11......015-A Platform

12...... 015-B Deluxe Platform Bed

13...... 016 Captain Bed

## trundle & Drawers



**00T Trundle** *with casters* 6¾" x 40" x 75"


*3 Drawer Box Design for Standard Beds Available in 75" and 80" long.* 



trundle & drawers

## Footboards





Footboards

### Footboards



## bed seats



002-SBS Sleigh Bed Seat 18½" x 19¼" x 50¼"







All Bed Seats have storage as shown.

bed seats

## bed seats

070-MBS Mission Bed Seat 29" x 26" x 47<sup>1</sup>/<sub>2</sub>"





#### 075-PBS Panel Bed Seat

*29" x 26" x 47½*"

#### 057-BCBS Boulder Creek Bed Seat

28¼" x 20¼" x 47½"



bed seat S

All Bed Seats have storage as shown.

## wall unit





Use with your choice of platform bed

FC-7992 Asbury stain





Shown in Oak with



#### 011-A Trail Wall Unit

*Twin Size: 90" W x 18" D x 78" H Full Size: 105" W x 18" D x 78" H* Queen Size: 112" W x 18" D x 78" H *King Size: 128*" *W x 18*" *D x 78*" *H* 

## wall unit





Shown in Oak with FC-7992 Asbury stain

#### 011-B Trail Wall Unit

Twin Size: 88" W x 17" D x 49¾" H Full Size: 103" W x 17" D x 49¾" H Queen Size: 110" W x 17" D x 49¾" H King Size: 126" W x 17" D x 49¾" H wall unit

### Built in Drawer Box



standard with Built-In Drawer Box

#### 013 Built-In Drawer Box 11 " High

**ADD THE BUILT-IN DRAWER BOX TO ANY BED** Shown with 4 panel bed

the first drawer

built in drawer box

013-1 Built-In Drawer Box with 3 drawers per side 19¾ " High

#### **ADD THE BUILT-IN DRAWER BOX TO ANY BED**

Shown with Grandon Bed bed

Shown in Rustic Rough Sawn Brown Maple with FC-42000 Almond stain

### Storage footboard





#### 014 Storage Footboard

16½" H Queen Size: 65¾" wide

storage footboard



11" Overall Platform Height

platform bed

#### 015 Platform Bed Shown with Bow Panel Headboard

King 81 "W x 82¼"L Queen 65 "W x 82¼"L Full 58 "W x 77¼"L Twin 43 "W x 77¼"L



Features six drawers



### 015-A Platform Bed

Standard with Toe Kick

King 81 "W x 82¼"L Queen 65"W x 82¼"L Full 58"W x 77¼"L













### 015-B Deluxe Platform Bed

Twin Size: 43" W x 77<sup>1</sup>/4" L x 22<sup>1</sup>/2" H Full Size: 58" W x 77<sup>1</sup>/4" L x 22<sup>1</sup>/2" H Queen Size: 65" W x 82<sup>1</sup>/4" L x 22<sup>1</sup>/2" H King Size: 81" W x 82<sup>1</sup>/4" L x 22<sup>1</sup>/2" H

Standard with Wood Knobs

### Captain bed



Standard with storage behind drawers. 3 working drawres on bottom. Top drawers are fake.



#### 016 Captain Bed

HB 46" - FB 46" Twin Size: 43¾" wide - 80" long Standard with Wood Knobs

Captain bed



day beds

15	006 Mission Day Bed
16	007 Panel Day Bed
17	008 Spindle Day Bed
18	









### 015-C Platform Bed

Twin Size: 43" W x 77¼" L x 22½" H Full Size: 58" W x 77¼" L x 22½" H Queen Size: 65" W x 82¼" L x 22½" H King Size: 81" W x 82¼" L x 22½" H

Standard with Wood Knobs

## mission day BED



006 Mission Day Bed

44" H - 87" W - 43¾" D Standard with Plywood Base

# panel day bed



panel day BED

#### 007 Panel Day Bed

44" H - 83½" W - 43¾" D Standard with Plywood Base

# spindle day BED



### 008 Spindle Day Bed

*43<sup>1</sup>/<sub>4</sub>" H - 82" W - 42<sup>3</sup>/<sub>4</sub>" D Standard with Plywood Base* 

spindle day bed

# sleigh day bed

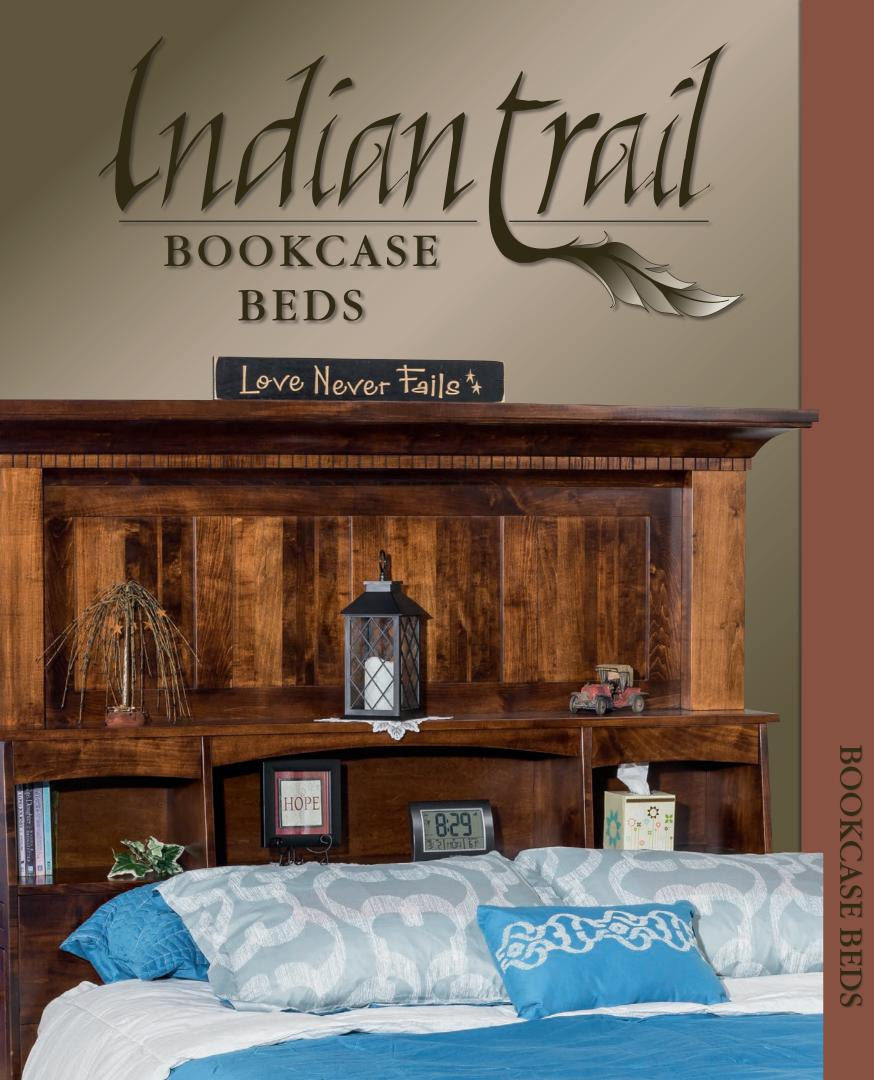


Shown with Trundle



### 009 Sleigh Day Bed

43¾" H - 86" W - 41 3/8" D Standard with Plywood Base



bookcase beas

Bed Measurements (Based on Queen Size)

King Size Width: add 16" | Length: same

*Full Size Widtb: subtract 7" | Lengtb: subtract 5"* 

*Twin Size Width: subtract 201/2" | Length: subtract 5"* 

19 017 Bookcase Bed
20017-B Bookcase Bed
21017-EB Empire Bookcase Bed
22023-B Old Classic Sleigh Bookcase

## BOOKCASE BED



Shown with LF-10 Low Foot Board

#### 017 Bookcase Head Board

HB 43" Queen Size: 66" wide - 91¾" long



## bookcase bed



### 017-B Bookcase Head Board

*HB 53½*" Queen Size: 66" wide - 943/4" long

## empire BOOKCASE BED



Sbown with 014 Storage Foot Board



Hidden Drawer



**Option Pull Out Shelf** 





Standard Features

Shown in Brown Maple with Asbury stain



#### 017-EB Empire Bookcase Head Board

HB 70½" Standard with 3 drawer, 1 pull out on each side Option: pull out shelf

# old classic bookcase.



Shown in QSWO with Michaels Cherry stain

#### 023-B Old Classic Sleigh Bookcase

HB 58¼" - FB 35¼" Queen Size: 63½" wide - 99" long

01d classic Bookcase





bunk beds

Bed Measurements (Based on Queen Size)

King Size Width: add 16" | Length: same

*Full Size Widtb: subtract 7" | Lengtb: subtract 5"* 

*Twin Size Width: subtract 201/2" | Length: subtract 5"* 

23	018 Ladder Bunk Bed
24	019 Ladder Loft Bed
25	071 Mission Bunk Bed
26	073 Shaker Bunk Bed
27	

## ADDER BUNK



Shown in Oak FC-40592 stain

### 018 Ladder Bunk Bed

HB 62" - FB 62" Twin Size: 43" wide - 80" long IADDER bUNK

# ADDER IOFT



Shown with stain FC-10748, Burnt Umber

### 019 Ladder Loft Bed

Bunk 72" Twin Size: 43¾" wide - 80" long DSC7577 DSC7592 DSC7604





IADDER IOFT

### mission bUNK



Shown in Oak FC-10944 Stain

#### 071 Full-Twin Mission Bunk Bed

Available in: Full/Twin or Twin/Twin 68" High Full/Twin Size: 62<sup>1</sup>/<sub>4</sub>" wide - 81" long MISSION BUNK

## Shaker Bunk



shaker bunk

### 073 Shaker Bunk

Full/Twin 68" High 58¾" wide - 81" Long Shown in Brown Maple with FC-10748 Stain

### houston bUNK



Shown in Rustic Rough Sawn Brown Maple with FC-10944 Tavern Stain

#### **088 Houston Bunk**

Available in: Full/Twin or Twin/Twin 68¼" High Twin/Twin Size: 50¼" wide - 86¾" long Full/Twin Size: 63¾" wide - 86¾" long houston BUNK





sleigh beas

Bed Measurements (Based on Queen Size)

King Size Width: add 16" | Length: same

*Full Size Widtb: subtract 7" | Lengtb: subtract 5"* 

*Twin Size Width: subtract 201/2" | Length: subtract 5"* 

29 020 Classic Raised Panel Sleigh
30 WR020 Classic Wrought Iron Sleigh
31 023-24 Old Classic Sleigh
31023 Old Classic Sleigh
32 026 Chippewa Sleigh
33028 Traditional Sleigh
34 Old Classic Sleigh Collection
35Chippewa Sleigh Collection

## CIASSIC RAISED PANEL



020 Classic Raised Panel Sleigh

HB 50" - FB 32" Queen Size: 63½" wide - 98¼" long CIASSIC RAISED PANEL

### CIASSIC WROUGHT IRON.



#### WR020 Classic Wrought Iron Sleigh

HB 50" - FB 37" Queen Size: 63½" wide - 98¼" long

CLASSIC WROUGHT IRON

# OID CIASSIC

023-24 Old Classic Sleigh HB 52" - FB 24"





Shown in QSWOFC-9018 with Light Asbury stain

#### 023 Old Classic Sleigh

HB 58" - FB 35" Queen Size: 63½" wide - 99" long old classic

### chippewa





#### 026 Chippewa Sleigh

HB 52" - FB 25" Queen Size: 62¾" wide - 93¾" long



### OLD CLASSIC SLEIGH Collection



Bedroom Furniture by J&R Woodworking Beds by Indian Trail Furniture

> Shown in QSWO with SC-7992 Asbury stain

### CHIPPEWA SLEIGH Collection



Bedroom Furniture by J&R Woodworking Beds by Indian Trail Furniture

> Shown in Oak with SWT stain





wrap arounds

Bed Measurements (Based on Queen Size) 37......040 & T040 Wrap Around

King Size Width: add 16" | Length: same 38...... 048 Heirloom Wrap

Full Size
Width: subtract 7" | Length: subtract 5"

*Twin Size Width: subtract 201/2" | Length: subtract 5"* 

### WRAP AROUND



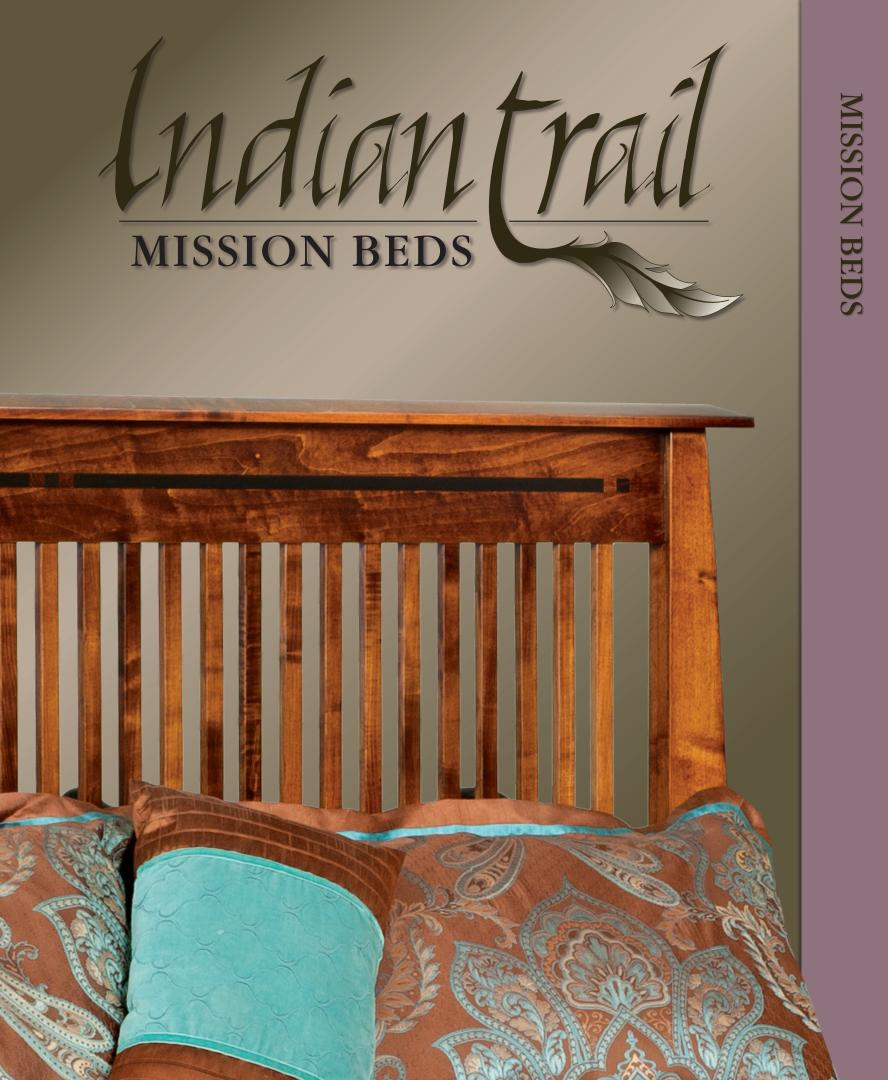
#### 040 & T040 Wrap Around Beds

040 - HB 52" - FB 36" T040 - HB 60" - 44" Queen Size: 68¼" wide - 90" long WRAP AROUND

### heirloom



HB 60" - FB 44" Queen Size: 68¼" wide - 90" long



Bed Measurements (Based on Queen Size)

King Size Width: add 16" | Length: same

*Full Size Width: subtract 7" | Length: subtract 5"* 

Twin Size Width: subtract 20½" | Length: subtract 5"

39 023-M Old Classic Sleigh Mission
38 057-M Boulder Creek Mission
40
42 065 American Mission
43070 & 070S Stick Mission
44 Slat Mission Collection
45 Stick Mission Collection

# old classic sleigh mission



023-M Old Classic Sleigh Mission

HB 58" - FB 35" Queen Size: 63½" wide - 99" long

# Boulder Creek mission



#### 057-M Boulder Creek Mission

HB 59" - FB 31" Queen Size: 64¾" wide - 87¼" long

boulder creek mission

### TRESTIE



Shown in Oak wit MV. SP. stain

#### 059 Trestle Bed

HB 57" - FB 33" Queen Size: 69¼" wide - 88¾" long



### **AMERICAN MISSION**



Shown in Brown Maple with FC015743 Briar Stain

#### 065 American Mission

HB 58" - FB 28½" Queen Size: 65½" wide - 88¾" long

#### mission S



Golden Brown stain

070S shown with 24" Footboard

#### 070 & 070S Stick Mission

070 - HB 48" - FB 36" 070S - HB 48" - FB 24" Queen Size: 691/4" wide - 86" long



### SLAT MISSION Collection



Bedroom Furniture by J&R Woodworking Beds by Indian Trail Furniture

Shown in Rustic QSWO with Golden Brown stain

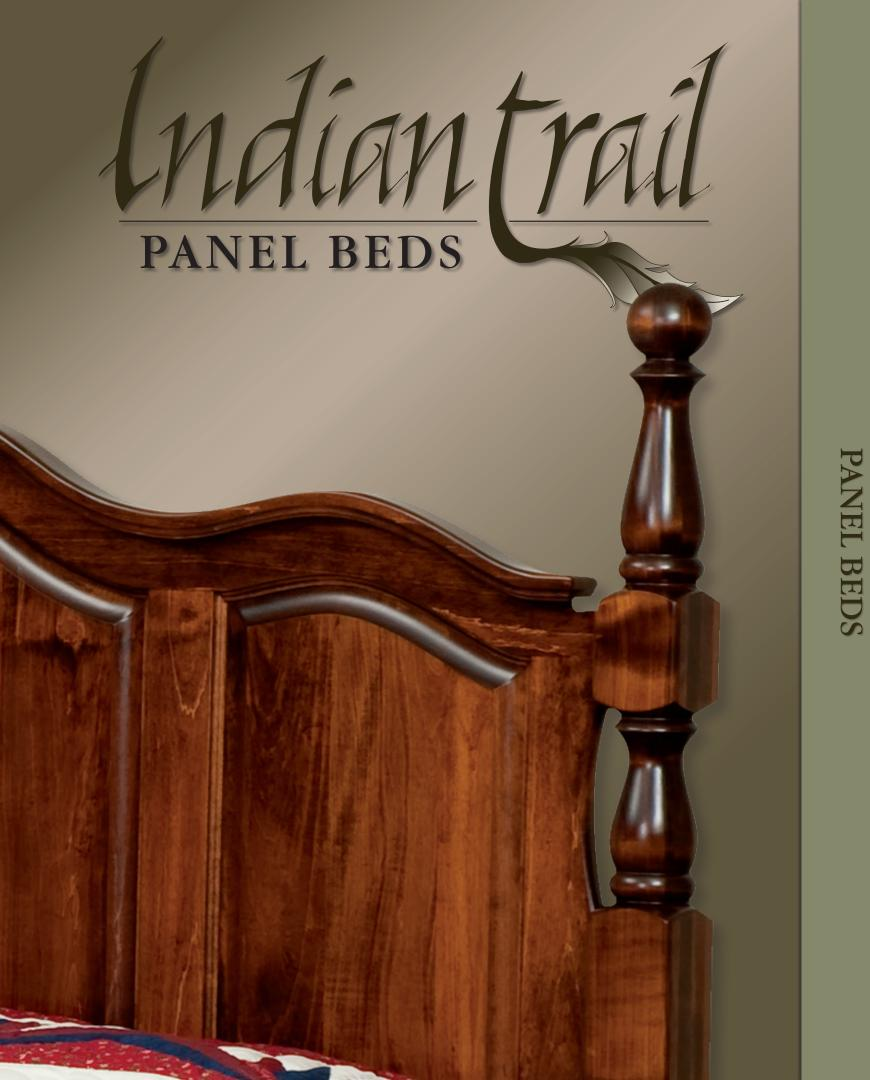
### STICK MISSION Collection



Bedroom Furniture by J&R Woodworking Beds by Indian Trail Furniture

> Shown in Rustic QSWO with Golden Brown stain





panel beas

#### Bed Measurements (Based on Queen Size)

King Size Width: add 16" | Length: same

*Full Size Widtb: subtract 7" | Lengtb: subtract 5"* 

*Twin Size Width: subtract 20½" | Length: subtract 5"* 

47	
480	57-1A Boulder Creek
490	57-2B Boulder Creek
500	57-3C Boulder Creek
51	058 Trestle Panel
52	064 American Panel
53	067 Matison
54	074 4-Panel
55	075 Finland
56	077 Flush Mission
56	. 077-S Flush Mission
57	078 Carlisle
58	089 Squanto
59	
60 099-TP Bow Pa	nel with Turned Post
61	DuMont
62	Hamilton
63-65Boui	lder Creek Collection
66	Finland Collection
67 Flus	h Mission Collection
68	Carlisle Collection
69 Carlisle Collect	ion (with Trible Bed)
70	DuMont Collection

### trimble



Shown in Rustic Cherry with Michaels Cherry stain

#### 035 Trimble

HB 52" - FB 20" Queen Size: 66½" wide - 88¾" long



# Boulder Creek





boulder creek

Shown in Brown Maple with Rich Tobacco stain

#### 057-1A Boulder Creek

HB 59" - FB 31" King Size: 82¾" wide - 88¼" long

## boulder creek



*Posts* 1¼" x 3¼"

Shown in Rustic Hickory with FC-809 Golden Harvest stain



Shown with matching low footboard. 16<sup>1/2</sup>" High

#### 057-2B Boulder Creek

HB 59" - FB 31" Queen Size: 64¾" wide - 87¼" long



# Boulder Creek



Shown in Rustic Cherry with Burnt Umber stain

#### 057-3C Boulder Creek

HB 53" - FB 31" Queen Size: 64¾" wide - 87¼" long

boulder creek

### Trestle panel



#### 058 Trestle Panel

HD 57" - FB 33" Queen Size: 69¼" wide - 88¾" long



### aMERICAN PANEL



AMERICAN PANEL

Shown in Rustic Hickory with TC-104 Chestnut stain

#### 064 American Panel Bed

HB 58" - FB 29" Queen Size: 65½" wide - 88¾" long

### matison



#### 067 Matison

HB 55" - FB 30" Queen Size: 69¾" wide - 86¾" long



### 4- Panel



Shown in Oak with FC-7992 stain



HB 53" - FB 22" Queen Size: 65¾" wide - 86" long

4-Panel

### Finland



#### 075 Finland

HB 55½" - FB 26" Queen Size: 64¾" wide - 87" long



# Flush Mission



Flush Mission

077 Flush Mission

HB 48" - FB 36"

077-S Flush Mission

HB 48" - FB 24"

Queen Size: 65¾" wide - 86" long

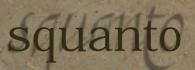
# Carlisle



#### 078 Carlisle

HB 53" - FB 26" Queen Size: 71¾" wide - 89½" long









#### 089 Squanto

HB 60" - FB 36" Queen Size: 65¾" wide - 87" long

# Bow panel



#### 099 Bow Panel

HB 58½" - FB 35" Queen Size: 66" wide - 89" long



# Bow panel





#### 099-TP Bow Panel with Turned Post

HB 60" - FB 40" Queen Size: 65¼" wide - 87½" long

### dumont



Shown in Rustic Rough Sawn Brown Maple with FC-42000 Almond stain

#### 069 DuMont

HB 53<sup>1/4</sup>" - FB 24" King Size: 88<sup>1</sup>/4" wide - 66<sup>3</sup>/4" long

DuMont

## Hamilton





#### 056 Hamilton

HB 59" - FB 31" Queen Size: 64" wide - 87" long

# BOULDER CREEK Collection



Bedroom Furniture by J&R Woodworking Beds by Indian Trail Furniture

> Shown in Rustic QSWO with Asbury Burnish stain

# BOULDER CREEK Collection



Bedroom Furniture by J&R Woodworking Beds by Indian Trail Furniture

Shown in Rustic Hickory with FC-809 Golden Harvest stain

# BOULDER CREEK Collection



Bedroom Furniture by J&R Woodworking Beds by Indian Trail Furniture

> Shown in Rustic Cherry with Burnt Umber stain

# **FINLAND** Collection



Bedroom Furniture by J&R Woodworking Beds by Indian Trail Furniture

> Shown in Brown Maple with Rich Tobacco stain

# FLUSH MISSION Collection



Bedroom Furniture by J&R Woodworking Beds by Indian Trail Furniture

> Shown in Brown Maple with FC-11725 Acorn stain

# **CARLISLE** Collection



Bedroom Furniture by J&R Woodworking Beds by Indian Trail Furniture

> Shown in Rustic Cherry with New Carrington stain



Shown with Trimble Bed



Bedroom Furniture by J&R Woodworking Beds by Indian Trail Furniture

> Shown in Rustic Cherry with Michaels Cherry stain

# **DUMONT** Collection



Bedroom Furniture by J&R Woodworking Beds by Indian Trail Furniture

> Shown in Rustic Rough Sawn Brown Maple with FC-42000 Almond stain



impressive

#### Bed Measurements (Based on Queen Size)

King Size Width: add 16" | Length: same

*Full Size Width: subtract 7" | Length: subtract 5"* 

*Twin Size Width: subtract 201/2" | Length: subtract 5"* 

71	Ieidi
72 080 Em	ıpire
73	gton
74084 Seque	oyah
75	Reno
76088-1А Нои	ston
77088-2В Нои	ston
78	Vood
79 091 Grav	ıdon
80 092 Van	della
81Heidi Colled	ction
82 Empire Collec	ction
83 Lexington Collec	ction
84Sequoyah Colled	ction
85Reno Collec	ction
86 Houston Colled	ction
87 Iron Wood Colled	ction
88 Vandella Collec	ction

### heidi





Shown in QSWO with FC-9018 Life Asbury stain

079 Heidi

HB 64¾" - FB 33" King Size: 86" wide - 92" long



#### emi bire





ekkk



Shown in QSWO with Michaels Cherry stain



#### 080 Empire

HB 70" - FB 37" Queen Size: 73¾" wide - 92½" long

Shown with *Leather Panels* 

# IEXINGTON





Standard \_

panels in post

#### 082 Lexington

HB 67" - FB 35" Queen Size: 70¾" wide - 93" long



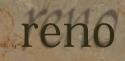
## SEQUOYAH





#### 084 Sequoyah

HB 64" - FB 39" Queen Size: 66½" wide - 91¼" long





Shown in Brown Maple with Briar stain

#### 086 Reno

HB 59" - FB 31" Queen Size: 66¾" wide - 91¼" long



### houston



HB 76" - FB 32" King Size: 86¾" wide - 94½" long True mortise and tenon construction

houston

### houston



Headboard Detail True Mortise and Tenon/Wood Pins



Shown in Rustic Rough Sawn Brown Maple with Tavern stain

4<sup>1</sup>/<sub>2</sub>" Square Post

#### 088-2B Houston

HB 59" - FB 32" Queen Size: 70<sup>3</sup>/<sub>4</sub>" wide - 91<sup>1</sup>/<sub>2</sub>" long True mortise and tenon construction



# Iron wood



iron wood

Shown in Rustic Rough Sawn Brown Maple with FC-42000 Almond stain

#### 085 Iron Wood

HB 70" - FB 32" King Size: 87¾" wide - 93" long

### grandon



Footboard Detail

with 6" Square Post

Shown in Rustic Rough Sawn Brown Maple with FC-42000 Almond stain

#### 091-1A Grandon

with 6" Square Post HB 76" - FB 32" King Size: 86¾" wide - 94½" long

#### 091-1B Grandon

with 4<sup>1/2</sup>" Square Post HB 59" - FB 32"

*Note:* Overall Dimensions same as 088-2B Houston. with headboard and footboard solid ends



# vandella





Shown in Rustic Rough Sawn Brown Maple with FC-42000 Almond stain Star - Door Trim Briar FC-15743

#### 092 Vandella

HB 72" - FB 32" Queen Size: 94½"wide - 95¾" long

Standard Star Options. Jewelry Pull Out. Lighting in HB & FB. Power Strip.

Vandella

# HEIDI Collection



Bedroom Furniture by J&R Woodworking Beds by Indian Trail Furniture

> Shown in Rustic Walnut with FC-42000 Almond stain

# **EMPIRE** Collection



Bedroom Furniture by J&R Woodworking Beds by Indian Trail Furniture

> Shown in QSWO with Michaels Cherry stain

# LEXINGTON Collection



Bedroom Furniture by J&R Woodworking Beds by Indian Trail Furniture

> Shown in Rustic Cherry with OCS-106 Acres stain

# SEQUOYAH Collection



Bedroom Furniture by J&R Woodworking Beds by Indian Trail Furniture

Shown in Rustic QSWO with FC-9018 Light Asbury stain

# **RENO** Collection



Bedroom Furniture by J&R Woodworking Beds by Indian Trail Furniture

> Shown in Brown Maple with Briar stain

# HOUSTON Collection



Bedroom Furniture by J&R Woodworking Beds by Indian Trail Furniture

> Shown in Rough Sawn Brown Maple with Tavern stain

# IRON WOOD Collection



Bedroom Furniture by J&R Woodworking Beds by Indian Trail Furniture

> Shown in Rough Sawn Brown Maple with FC-42000 Almond stain

# VANDELLA Collection



### Bedroom Furniture by J&R Woodworking Beds by Indian Trail Furniture

Shown in Rustic Rough Sawn Brown Maple with FC-42000 Almond stain Star - Door Trim Briar FC-15743



spindle beds

Bed Measurements (Based on Queen Size)

King Size Width: add 16" | Length: same

*Full Size Widtb: subtract 7" | Lengtb: subtract 5"* 

*Twin Size Width: subtract 20½" \ Length: subtract 5"* 

89	
90	039 Grandma's Bed
91	
92	
93	096 Bow Spindle
94	Hoosier Heritage Collection

## BRENTWOOD



#### 031 Brentwood

HB 52" - FB 36" Queen Size: 64¾" wide - 87" long



## GRANDMA'S BED



## GRANDMA'S BED

#### 039 Grandma's Bed

HB 52" - FB 36" Queen Size: 64¾" wide - 87" long

## Cherokee spindle





#### 054-S Cherokee Spindle

HB 62" FB 33" Queen Size: 71" wide - 84½" long

cherokee spind e

## non-wrap



Shown in Oak with FC-2584 Autumn Oak stain



#### 090 Non-Wrap

HB 52" - FB 36" Queen Size: 65¾" wide - 87" long

## BOW SPINDIE



Shown in Brown Maple with Rich Tobacco stain

#### 096 Bow Spindle

HB 60" - FB 39<sup>1/2</sup>" Queen Size: 63½" wide - 87½" long BOW spindle

## HOOSIER HERITAGE Collection



Bedroom Furniture by J&R Woodworking Beds by Indian Trail Furniture

> Shown in Oak with FC-2584 Autumn Oak stain



traditional

Bed Measurements (Based on Queen Size)

King Size Width: add 16" | Length: same

Full Size
Width: subtract 7" | Length: subtract 5"

*Twin Size Width: subtract 20½" \ Length: subtract 5"* 

95	027 Kimbra
96	030 Cannon Ball
97	
98	072 Shaker
99	055 Tawakon
100	Shaker Collection

## kimbra





#### 027 Kimbra

HB 55" - FB 30" Queen Size: 66" wide - 84" long



## CANNON BAIL



CANNON BAIL

#### 030 Cannon Ball

HB 52" - FB 36" Queen Size: 64¾" wide - 87" long

## PENCIL POST

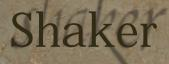


Shown in Oak with Asbury stain

#### **050F Pencil Post**

HB 82" - FB 82" Queen Size: 64¾" wide - 86½" long









#### 072 Shaker

HB 48" - FB 24" Queen Size: 65¾" wide - 86" long

#### Tawako h

Optional Arch in Headboard





Shown in Brown Maple with Michaels Cherry stain. Arch: Onyx

#### 055 Tawakon

HB 59½" - FB 24" Queen Size: 681/2" wide - 891/4" long



## SHAKER Collection



Bedroom Furniture by J&R Woodworking Beds by Indian Trail Furniture

> Sbown in Grey Elm with FC-10944 Tavern stain



# CONTEMPORARY

## contemporary

Bed Measurements (Based on Queen Size)	101 038 Artesa
King Size	102076 Kascade
Width: add 16"   Length: same Full Size	103 Artesa Collection
Width: subtract 7"   Length: subtract 5"	104 Kascade Collection

*Twin Size Width: subtract 20½*" | *Length: subtract 5*"

### artesa



Detail of optional cut-out

Shown in Rustic Cherry with Michaels Cherry stain

Detail of optional cut-out



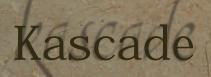
#### 038 Artesa

HB 58" - FB 32" Queen Size: 66¾" wide - 88½" long

Detail of footboard











076 Kascade

HB 57" - FB 29" Queen Size: 65¾" wide - 87 7/8" long

102

## ARTESA Collection



Bedroom Furniture by J&R Woodworking Beds by Indian Trail Furniture

> Shown in Rustic Cherry with Michaels Cherry stain

## KASCADE Collection



Bedroom Furniture by J&R Woodworking Beds by Indian Trail Furniture

> Shown in Cherry with CF-93803 Acres stain

